Water Industry Experience in the United Kingdom

Chris Loughlin

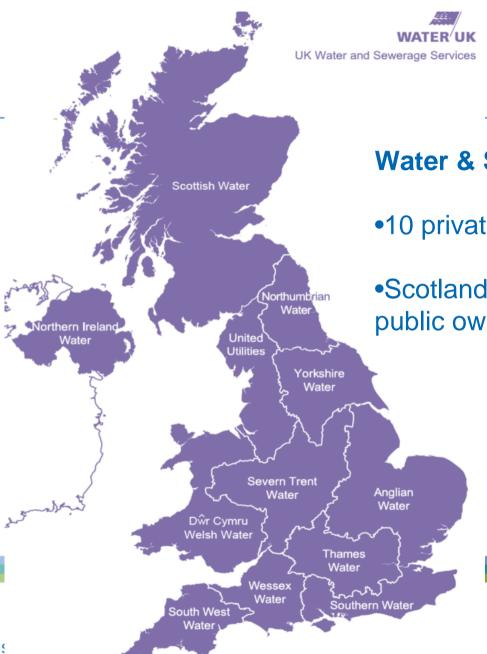
Chairman Water UK
Chief Executive South West Water



Outline

- Introduction
- UK Water Industry: Historical Context
- UK Water Industry: Today
- Some Experiences from South West Water
- Conclusion

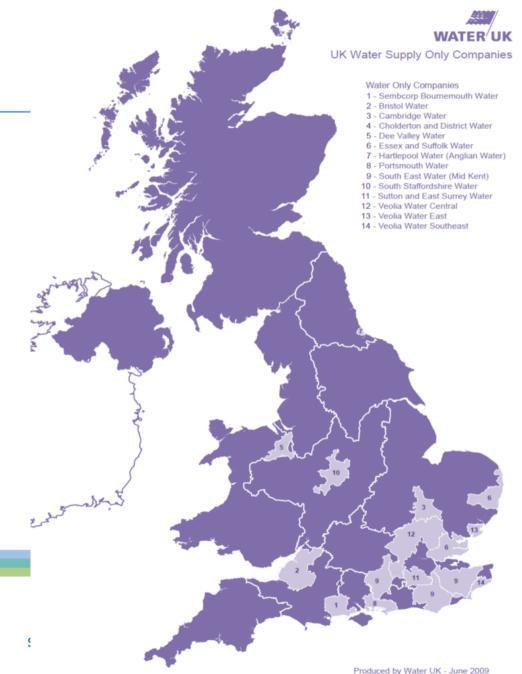




Water & Sewerage Companies in UK

- •10 private companies in England & Wales
- •Scotland and Northern Ireland remain in public ownership



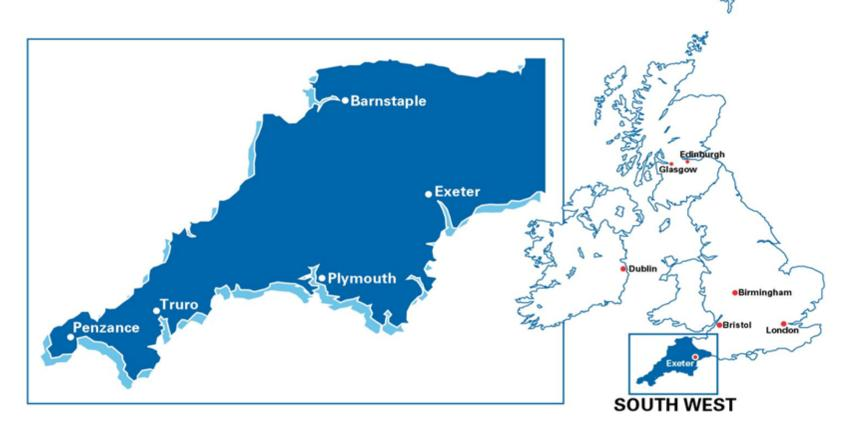


Water only Companies

- •14 smaller water only companies
- •Generally historic companies
- Established before Privatisation



South West Water Regional Context



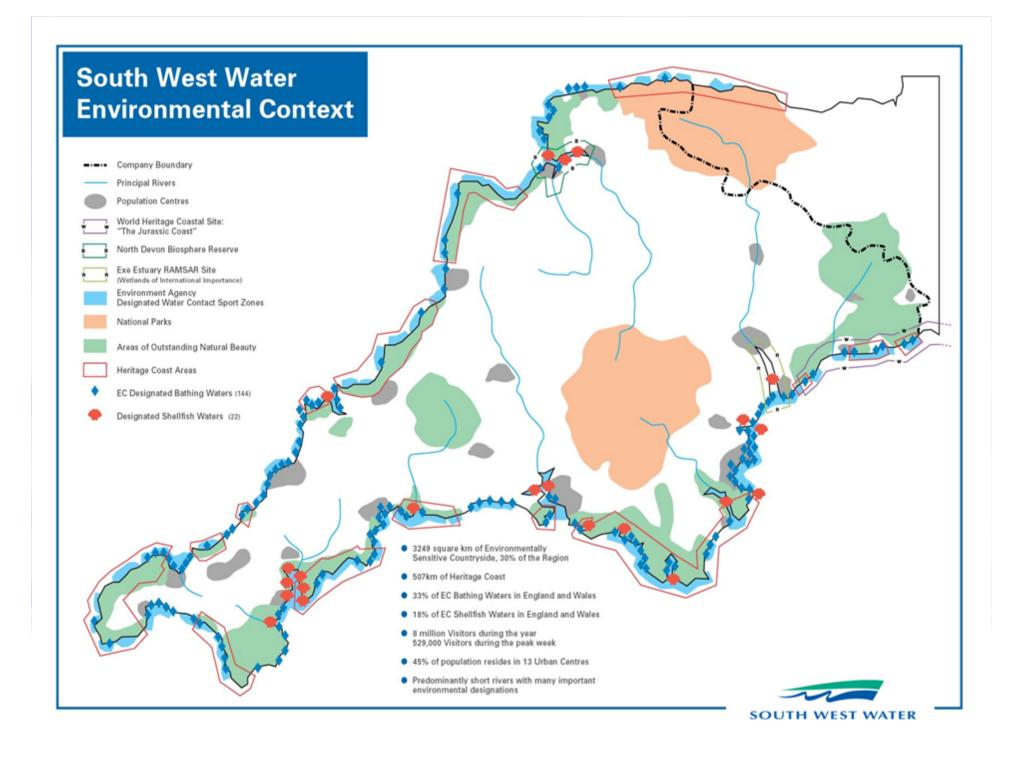
Introduction



Overview of South West Water

- Water and sewerage undertaker
- 1.65m population plus 10m tourists
- 15,000 km of water mains
- 14,000 km of sewers
- 17 impounding reservoirs
- 39 water treatment works
- 636 waste water treatment works
- Region of outstanding environmental quality





The Water Industry in the **United Kingdom Historical Context**



Before 1973: Fragmented local industry

- 1000s small local companies, gradually consolidating
- Mostly owned by local government
- 33 historical, privately owned, water only companies
- Lack of asset investment
- Weak customer service & performance
- Inefficient
- Poor regulation



Water Act 1973: Enforced legal consolidation

- 10 state owned, regional Water & Sewerage Companies
- Assets transferred without compensation as all state owned
- Based on Integrated River Basin Management concept
- 33 historical, privately owned companies, remain
- Economies of scale & efficiency improvements
- Real increase in investment, but still inadequate
- Asset quality/performance still poor











Water Act 1973: Enforced legal consolidation

- 10 state owned, regional Water & Sewerage Companies
- Assets transferred without compensation as all state owned
- Based on Integrated River Basin Management concept
- 33 historical, privately owned companies, remain
- Economies of scale & efficiency improvements
- Real increase in investment, but still inadequate
- Asset quality/performance still poor
- Clearer industry leadership -WaterAid established in UK





ı; UK

WaterAid international





Privatisation1989: Transfer to private sector

- 10 Regional companies transferred to private ownership
- Individual customers pay for the water service they use
- Private finance to fund required investment
- True competitive market not possible
- Regulated "Comparative Competition" model created
- Independent regulators formed
 - Economic regulator (Ofwat)
 - Drinking Water Inspectorate (DWI)
 - Environment Agency (EA)



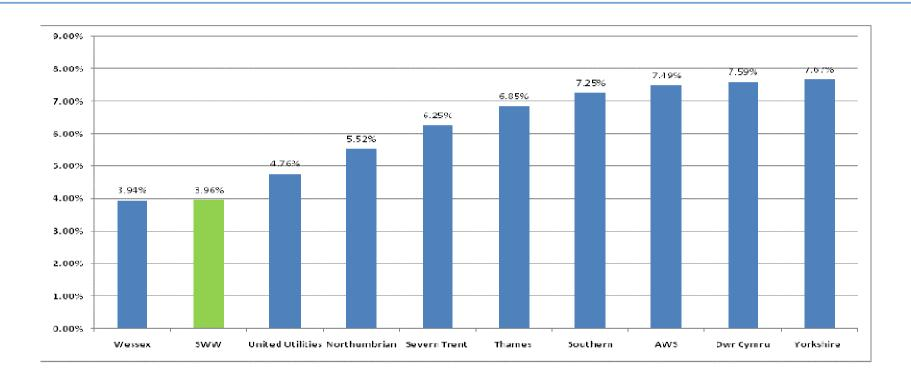
The Water Industry in the **United Kingdom** Today



"Comparative Competition" Model

- Ofwat compares performance of all companies
 - allows larger profits to efficient companies
- Companies borrow money from commercial markets
 - companies that borrow cheaply get larger profit
- Ofwat sets targets for a 5 year period
- Shareholders keep outperformance against targets
 - Customers get benefit afterwards

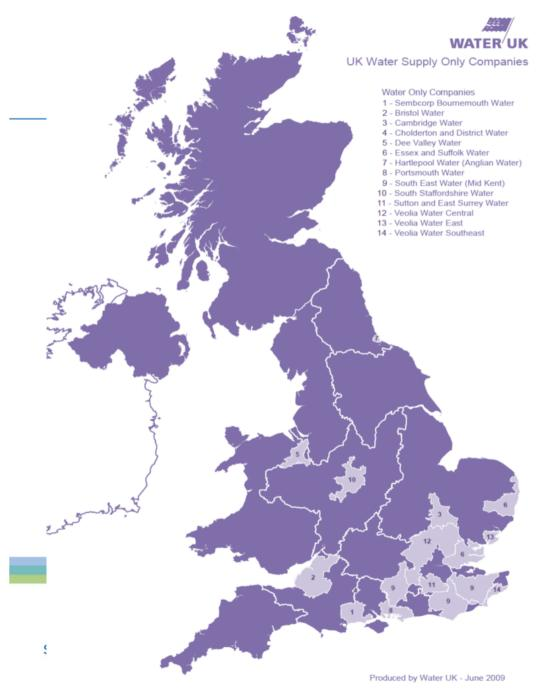




Source: Pennon calculation based on company Annual Reports

Basis: Net interest payable (excluding pensions net interest) / average net debt





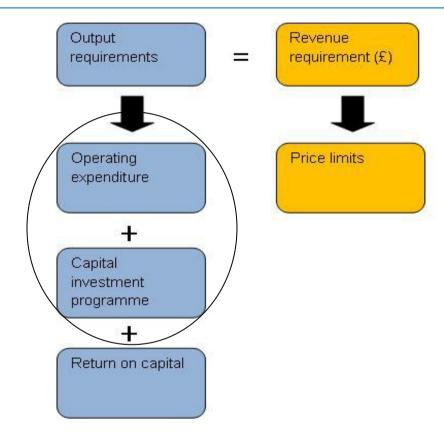
5 Year Business Planning Process

- Plan submitted to Ofwat
- •Evidence that required service can be delivered
- •Evidence that customers are "willing to pay"
- •Independent customer body challenges company plan
- Ofwat sets price limits
- Ofwat monitors delivery



Plan building blocks

Operating and capital costs determined from Asset Management Plan





Asset Management Plan -Scope

- Costs for maintaining "base" service
- Costs from improvements to service
 - Quality –e.g. new legal obligations
 - Supply/demand –e.g. new customers
 - Resilience -e.g. climate change mitigation





Asset Management Plan -Principles

- "Common Framework" document defines good practice
- Forward looking, risk based
- Based on modelling rather than expert judgement
- Consider consequences and probability of asset failure
- Whole life costing
- Requires cost benefit analysis for each investment



Customer support for 5 year business plan

Investment required balanced with "willingness to pay"
-3 stage approach

- Stage 1
 - Company research to support Company's Business Plan
- Stage 2
 - Customer body research -by Consumer Council for Water
- Stage 3
 - After plan submitted
 - Ofwat test customer support to inform their final decision



Focus Groups

- Representative focus groups consulted
- First unprompted priorities identified
- Priorities for prompted levels of service
 - "stated preference survey"
 - price impact of each level of service
 - levels of service match asset plan





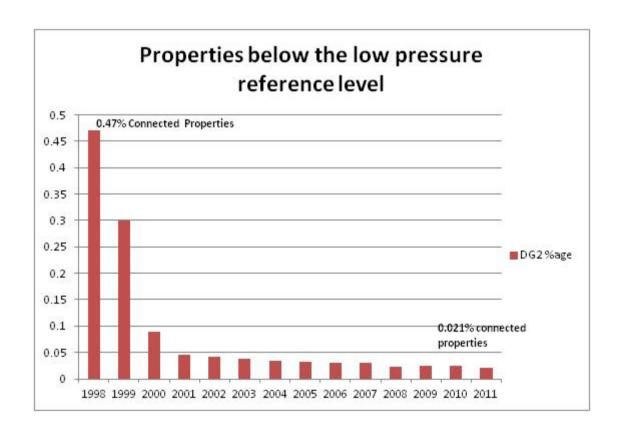
Service Level	PACKAGE A (Current Service)	PACKAGE B	PACKAGE C
The number of households out of 700,000 affected by supply interruptions of between 3 and 24 hours each year	8,000	5,000	2,000
The chances of a widespread hosepipe ban being imposed for 6 months in any year.	5 in 100	1 in 100	5 in 100
The chances of piped supplies being restricted for 3 weeks because of drought in any year	20 in 1,000	5 in 1,000	5 in 1,000
How many million litres of water leak from the Company's pipes each day	84 Million litres	84 Million litres	84 Million litres
The change in your annual water and wastewater service bill that will be required to obtain the service levels in either package B or C rather than the current level of service. If your bill was currently £500, it would increase to £540 for a package that cost £40.	£0 £8	30 for£₄ package B	l0 for package C



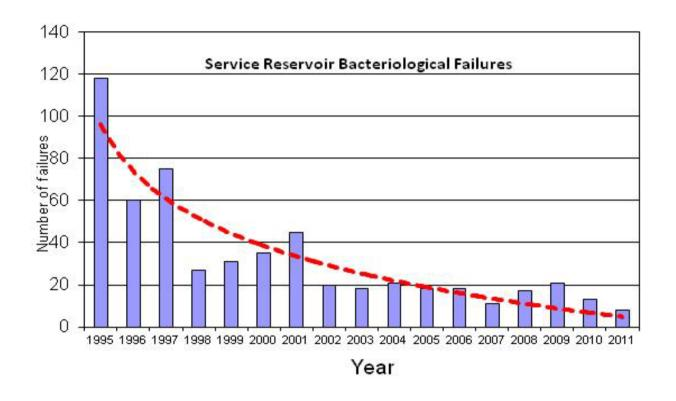
Industry achieved objectives of privatisation

- Met EU Directives on drinking water and environment quality
- £90 billion investment funded from private sector
- Enhanced efficiency to mitigate price impacts
- 90% customer satisfaction
- Water companies trusted more than energy sector









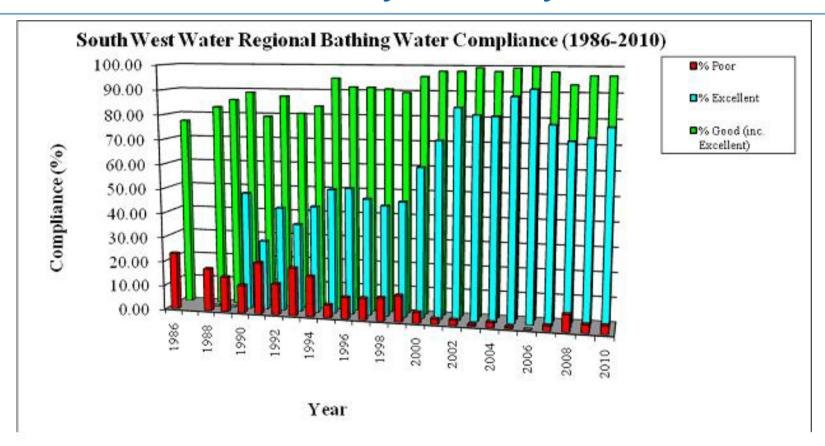


South West Water today



- No water restrictions -15 consecutive years
- Outstanding tap water quality
- Leakage reduced by 60% since 1989
 - Best leakage record in the industry
- Best ever bathing water results over 90% reaching excellent status last year







The Water Industry in the **United Kingdom** Conclusion



Conclusion

The UK Water industry has changed significantly over last 40 years

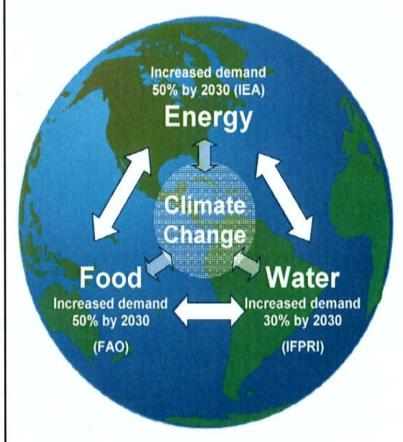
- From fragmented, state owned organisations
- To privatised consolidated companies
- Investment has increased to raise asset performance
- Customer support has been maintained so far

Challenges remain

-to meet impacts of climate change more investment required





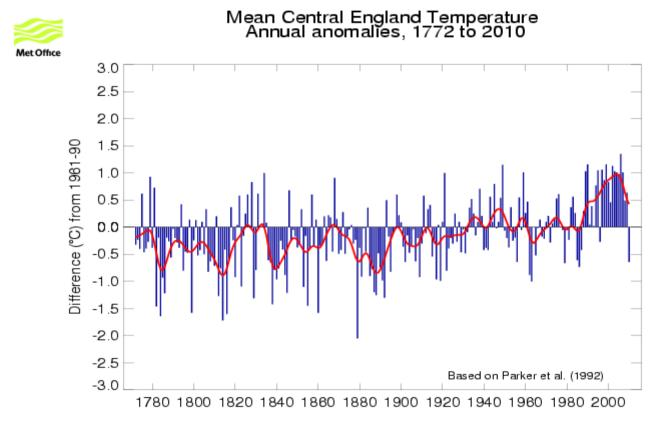


The Perfect Storm?

- Can 9 billion people be fed equitably, healthily and sustainably?
- 2. Can we cope with the future demands on water?
- 3. Can we provide enough energy to supply the growing population coming out of poverty?
- 4. Can we do this whilst mitigating and adapting to climate change?
- 5. How does science and engineering help in preventing and adapting to this perfect storm scenario?



Asset Investment to meet Climate Change





SOUTH WEST WATER

Water Industry Experience in the United Kingdom

Chris Loughlin

Chairman Water UK
Chief Executive South West Water



Questions?



